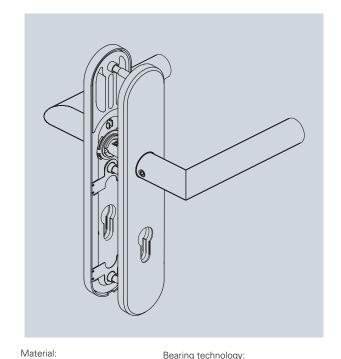






	rman		teria				EN 1000
Tested according to							EN 1906
with 9 mm square spindle fire protection tested according to DIN 18273							F
Return spring (type A)							-
Fixed swivel-mounted lever handle							•
Steel substructure with supporting cams							•
Concealed, continuous screw attachment							
DIN L / R							
Classifi	cation k	ey EN	1906				
4	7	-	В1	1	4	0	А



Steel door Wooden door

ER Stainless steel ER

Bearing technology: **OGL** 

## 130 130 9/ ER ∅21 234 234 ER ∅21 WC78 PZ 72 8,4 45 45





### D-310 long plate (L) round





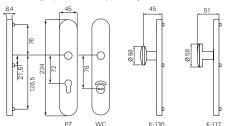
#### D-310 long plate (L) with OGL - friction bearing technology

Lever handle guidance with a maintenance-free friction bearing made of self-lubricating nylon. Fixed swivel-mounted lever handle. Steel/nylon substructure with positioning studs.

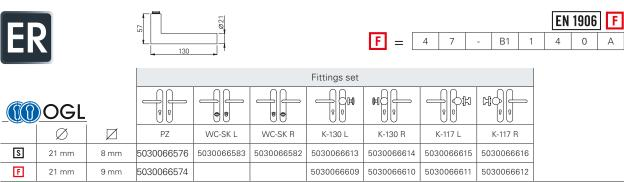
Concealed, continuous screw attachment.

Please note the DIN direction for knob/lever and WC handles.

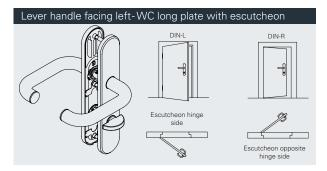
User category class 4, supporting cams  $\emptyset$  8 x 5 mm

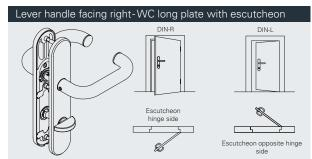


#### OGL - HANDLE ON LONG PLATE (L



Finish: matt brushed. Please note the DIN direction L or R.

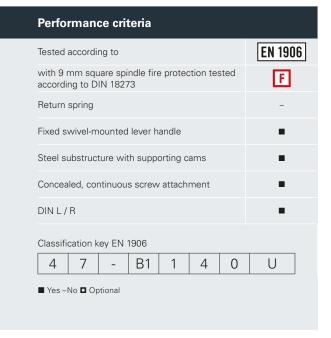




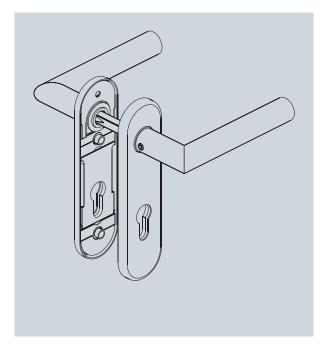












Material:





Bearing technology:









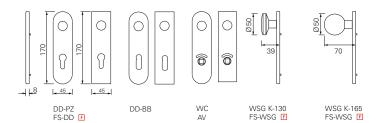
## D-310 short plate (K) round



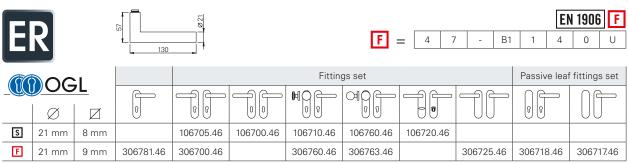


#### D-310 short plate (K) with OGL - friction bearing technology

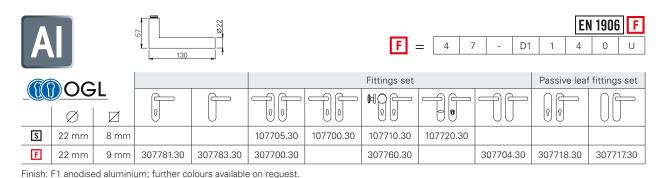
Lever handle guidance with a maintenance-free friction bearing made of self-lubricating nylon. Fixed swivel-mounted lever handle. Can be used for DIN left/DIN right. Steel substructure with positioning studs. Non-visible, continuous screw attachment. User category class 4, supporting cams  $\emptyset$  8 x 5 mm



OGL - HANDLE ON SHORT PLATE (K



Finish: matt brushed. PVD and polished on request.





# Product information and use of ECO fitting technology

#### § 1 Product information and intended usage

- The fitting systems made by ECO are assistive systems that can be used to help with opening and closing motions and/or locking processes for doors, glass doors and window elements.
- The fixing elements supplied with these products must be used and installed according to the mounting instructions/ specifications.

#### § 2 Improper use of the products

Improper use of fitting systems for doors and windows (i.e. not using the product as intended) includes the following situations in particular:

- Installation or mounting of foreign objects and/or objects not intended for this purpose into the fitting system;
- Using auxiliary tools to operate the system;
- The fittings are used as a replacement for a missing wall buffer:
- Fittings are misused as a suspension device for heavy loads:
- Fittings are used long-term in combination with panic locks instead of only in emergencies, against the recommendation of the lock and fitting industry;
- Surface of the fitting systems damaged by the use of sharp or hard objects;
- The use of fasteners made by third-party manufacturers.

Sooner or later, these errors will cause damage, and the products will no longer have the characteristics defined by the manufacturer.

#### § 3 Product performance

- Product performance is only partially governed by standards. Many aspects of product performance have been developed based on years of experience and should be considered common knowledge in the construction hardware industry. Correspondingly, the contents of these standards and these empirical values should also be applied to fittings that are not expressly regulated.
- 2. Specifically, the following standards apply:
- EN 1906: General benchmarks for door fittings and accessories;
- DIN 18273: Special rules for fire and smoke control doors;
- DIN 18257: Minimum security requirements for security fittings.
- 3. The fitting system must be replaced if, despite maintenance and servicing, it can no longer be ensured that it will function properly, and/or it may pose a risk of injury.
- 4. Furthermore, the products are continuously being improved, and manufacturing is subject to quality assurance. The right to make technical changes is reserved.

#### § 4 Product maintenance

- 1. The user must ensure that the fitting systems and fixing elements are installed in a proper functional manner.
- 2. Depending on the material and where they are used, the products will face a certain degree of natural wear and tear. Consequently, all moving parts must undergo maintenance at least once per year; i.e. the proper fit, stability of the screw connections etc. must be checked on a regular basis. Only water, gentle cleaning agents and other cleaning agents that do not contain corrosive ingredients should be used for cleaning the fitting systems.
- Manufacturing primarily uses the materials nylon, aluminium, stainless steel and brass. Please note that each of these different materials has different maintenance and servicing requirements.

#### § 5 Duty to inform and instruct

- The following documents are available to provide information and instruction:
- Catalogues and brochures;
- Tender documents;
- Procurement information;
- Bid documents;
- Installation and operating instructions;
- DIN standards.
- 2. In order to ensure that the fitting systems function properly:
- Architects, planners and any other people involved in the process are required to request all the necessary product information from us and to comply with said information,
- Specialised retailers are required to observe the product information and notes in the price lists and catalogues and, in particular, to request all required instructions from us and to pass them on to the processors,
- The processors are required to obtain all product information and to comply with it, and, in particular, to request the operating and maintenance instructions from us and pass them on to the customers and users.

Overall, all parties involved must ensure that the fitting systems are properly assembled and installed and that each end user receives proper instructions and explanations.



## General information ECO Schulte recommends

For lever handle sets without a return spring, we recommend using locks that comply with DIN 18251 - class 3 or higher

In order to minimise the clearance between the lever handle set and the lock, we recommend locks that comply with DIN 18251 with a clamping nut.

When ECO handles are properly installed and used, the paint should withstand daily use. Excessive contact with hard or sharp objects (such as key rings, rings etc.) can scratch the surface. This does not impair functionality, however.

Our Compendium presents a compilation of all the products in our range. These are each subject to different supply classes. Special models are often configured to specific customer wishes and sometimes require longer lead-times and minimum order quantities. Your contact will be happy to advise you.

ECO Schulte GmbH & Co. KG

Iserlohner Landstraße 89 D-58706 Menden

Telephone +49 2373 9276 - 0 Telefax +49 2373 9276 - 40

info@eco-schulte.de www.eco-schulte.de

Our compendium represents a compilation of all products from our range of services. These are subject to different delivery classes. Special variants included are often manufactured to customer specifications and sometimes require longer delivery times and minimum purchase quantities. Further advise can be given by your contact person.

### ■ SYSTEM TECHNOLOGY FOR THE DOOR



