ECO D-510 · COMBINED SECURITY HANDLE

D-510

MPA NRW. Ø DIN 18 257 EN 1906 EN 179 Ø F



Performance criteria		
Tested according to	EN 1906	
with 9 mm square spindle fire protection tested according to DIN 18273	F	
Lever handle shape suitable for emergency exits and fire barrier doors	EN 179 🕅	
Tested according to	DIN 18 257	
Fixed swivel-mounted		
Steel substructure Internal rose and external plate		
Concealed, continuous screw attachment		
Inside with lever handle / OGL Click		
DIN L / R		
With return spring	А	
Suitable for resistance class RC2 and RC3		
Classification key EN 1906 4 7 - B1/D1 1 4 2/3 • Yes -No • Optional	3 A	Material: ER Stainless steel Bearing technology: Material: Al Al Aluminium
Steel door Wooden door PRODUCT FAMILY D-500		
Standard fitting		Handle on oval rose
2		
		U
D-510		D-515 .
•		
Handle on long/short plate	Combined/see	curity handle
	e	

D-510



D-510 combined security handle ES 2



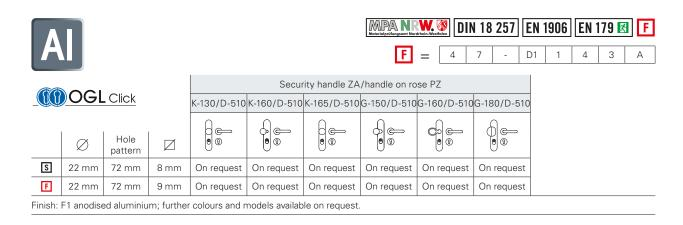
D-510 combined security handle ES 2 with OGL Click

- Fixed swivel-mounted (via ECO OGL Click system) in maintenance-free friction bearing
- Fire protection approved
- Burglary security ES 2
- Suitable for resistance class RC 3
- Available as a knob/lever fitting with K-130, K-160, K-165 knob and handle plates G-150, G-160, G-180 available.
- With return spring (type A)
- High-strength spindle connection (square spindle with longitudinal groove)
- With punching grub screw
- Use category class 4

OGL – COMBINED SECURITY HANDLE

E	R						MPA NR Moterialprofungsomt Norr		I 18 257 Е 7 - В		EN 1	79 	A
	OGL	<u>Click</u>		K-130/D-510	Security handle ZA/handle on rose PZ <-130/D-510K-160/D-510K-165/D-510G-150/D-510G-160/D-510G-180/D-510								
	Ø	Hole pattern											
S	21 mm	72 mm	8 mm	On request	On request	On request	On request	On request	On request				
F	21 mm	72 mm	9 mm	On request	On request	On request	On request	On request	On request				
Einish: matt brushed: further colours and models available on request													

Finish: matt brushed; further colours and models available on request.



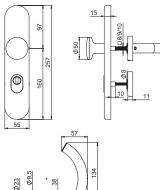
Standard fitting for door thicknesses: 38–45 mm. Fi Fire doors for door thicknesses: 44–54 mm. Combined security handles for other door thicknesses available on request.

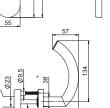
K-165 / D-510



Knobs

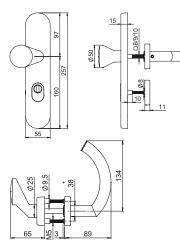
K-130 / D-510



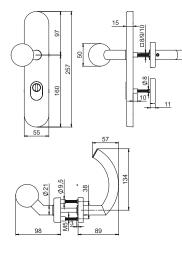


Handle plates

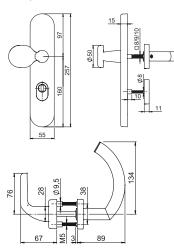
G-150 / D-510



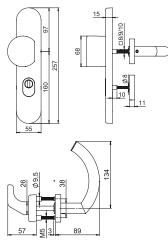
K-160 / D-510



G-160 / D-510



G-180 / D-510



Knobs



ZA / K-130



ES 2 long plate ZA / K-165

Handle plates



ZA / G-150

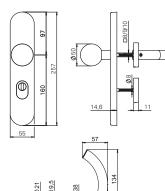


ZA / G-160



ES 2 long plate ZA / G-180









D-510 combined security handle ES 1




D-510 combined security handle ES 2 with OGL Click

- Fixed swivel-mounted (via ECO OGL Click system) in maintenance-free friction bearing
- Fire protection approved
- Burglary security ES 2
- Suitable for resistance class RC 3
- Available as a knob/lever fitting with K-130, K-160, K-165 knob and handle plates G-150, G-160, G-180 available.
- With return spring (type A)
- High-strength spindle connection (square spindle with longitudinal groove)
- With punching grub screw
- Use category class 4

E	R						MPA NR Moterialpröfungsamt Nor		I 18 257 E	N 1906	EN 17	9 🔀 F 2 A
				Security handle ZA/handle on rose PZ								
	OGL	. Click		K-130/D-510	K-160/D-510	K-165/D-510	G-150/D-510	G-160/D-510	G-180/D-510			
				A	A	A	6		he			
	Ø	Hole pattern	\square						00			
S	21 mm	72 mm	8 mm	5030048799	5030048800	5030048801	5030048802	5030048803	5030048804			
F	21 mm	72 mm	9 mm	5030048805	5030048806	5030048807	5030048809	5030048810	5030048811			
Finish: matt brushed: further colours and models available on request.												

Finish: matt brushed; further colours and models available on request

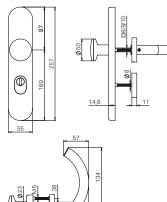




D-510 combined security handle ES 1

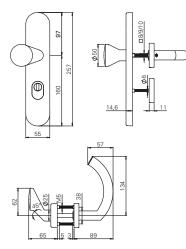
Knobs

K-130 / D-510

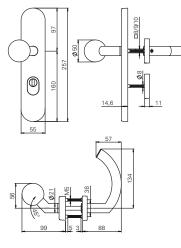


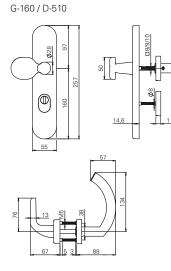
Handle plates

G-150 / D-510

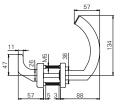


K-160 / D-510





G-180 / D-510



Knobs



ZA / K-130

ES 1 long plate ZA / K-160 ES 1 long plate ZA / K-165

Handle plates



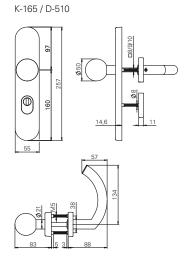
ZA / G-150



ZA/G-160



ES 1 long plate ZA / G-180



0 100 / 0 010



Product information and use of ECO fitting technology

§ 1 Product information and intended usage

- The fitting systems made by ECO are assistive systems that can be used to help with opening and closing motions and/or locking processes for doors, glass doors and window elements.
- The fixing elements supplied with these products must be used and installed according to the mounting instructions/ specifications.

§ 2 Improper use of the products

Improper use of fitting systems for doors and windows (i.e. not using the product as intended) includes the following situations in particular:

- Installation or mounting of foreign objects and/or objects not intended for this purpose into the fitting system;
- Using auxiliary tools to operate the system;
- The fittings are used as a replacement for a missing wall buffer;
- Fittings are misused as a suspension device for heavy loads;
- Fittings are used long-term in combination with panic locks instead of only in emergencies, against the recommendation of the lock and fitting industry;
- Surface of the fitting systems damaged by the use of sharp or hard objects;
- The use of fasteners made by third-party manufacturers.

Sooner or later, these errors will cause damage, and the products will no longer have the characteristics defined by the manufacturer.

§ 3 Product performance

- Product performance is only partially governed by standards. Many aspects of product performance have been developed based on years of experience and should be considered common knowledge in the construction hardware industry. Correspondingly, the contents of these standards and these empirical values should also be applied to fittings that are not expressly regulated.
- 2. Specifically, the following standards apply:
- EN 1906: General benchmarks for door fittings and accessories;
- DIN 18273: Special rules for fire and smoke control doors;
- DIN 18257: Minimum security requirements for security fittings.
- 3. The fitting system must be replaced if, despite maintenance and servicing, it can no longer be ensured that it will function properly, and/or it may pose a risk of injury.
- 4. Furthermore, the products are continuously being improved, and manufacturing is subject to quality assurance. The right to make technical changes is reserved.

§ 4 Product maintenance

- 1. The user must ensure that the fitting systems and fixing elements are installed in a proper functional manner.
- 2. Depending on the material and where they are used, the products will face a certain degree of natural wear and tear. Consequently, all moving parts must undergo maintenance at least once per year; i.e. the proper fit, stability of the screw connections etc. must be checked on a regular basis. Only water, gentle cleaning agents and other cleaning agents that do not contain corrosive ingredients should be used for cleaning the fitting systems.
- 3. Manufacturing primarily uses the materials nylon, aluminium, stainless steel and brass. Please note that each of these different materials has different maintenance and servicing requirements.

§ 5 Duty to inform and instruct

- 1. The following documents are available to provide information and instruction:
- Catalogues and brochures;
- Tender documents;
- Procurement information;
- Bid documents;
- Installation and operating instructions;
- DIN standards.
- 2. In order to ensure that the fitting systems function properly:
- Architects, planners and any other people involved in the process are required to request all the necessary product information from us and to comply with said information,
- Specialised retailers are required to observe the product information and notes in the price lists and catalogues and, in particular, to request all required instructions from us and to pass them on to the processors,
- The processors are required to obtain all product information and to comply with it, and, in particular, to request the operating and maintenance instructions from us and pass them on to the customers and users.

Overall, all parties involved must ensure that the fitting systems are properly assembled and installed and that each end user receives proper instructions and explanations.



General information ECO Schulte recommends

For lever handle sets without a return spring, we recommend using locks that comply with DIN 18251 - class 3 or higher

In order to minimise the clearance between the lever handle set and the lock, we recommend locks that comply with DIN 18251 with a clamping nut.

When ECO handles are properly installed and used, the paint should withstand daily use. Excessive contact with hard or sharp objects (such as key rings, rings etc.) can scratch the surface. This does not impair functionality, however. Our Compendium presents a compilation of all the products in our range. These are each subject to different supply classes. Special models are often configured to specific customer wishes and sometimes require longer lead-times and minimum order quantities. Your contact will be happy to advise you.

ECO Schulte GmbH & Co. KG

Iserlohner Landstraße 89 D-58706 Menden

Telephone +49 2373 9276 - 0 Telefax +49 2373 9276 - 40

> info@eco-schulte.de www.eco-schulte.de

Our compendium represents a compilation of all products from our range of services. These are subject to different delivery classes. Special variants included are often manufactured to customer specifications and sometimes require longer delivery times and minimum purchase quantities. Further advise can be given by your contact person.

■ SYSTEM TECHNOLOGY FOR THE DOOR



