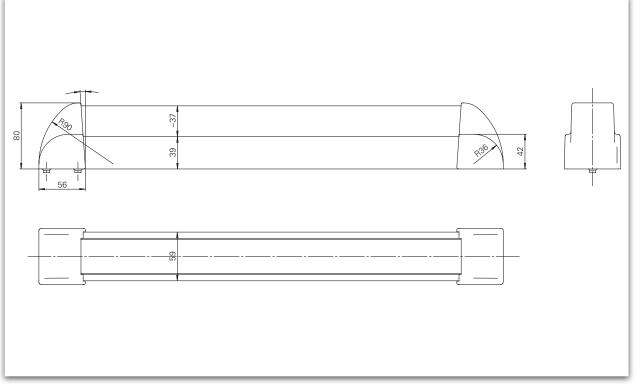


Performance criteria		
Actuation type	Touch bar Push bar	-
Surfaces	Stainless steel Alu. F1 coated Nylon coated	
Fixing axis	1,000 mm* 1,250 mm*	•
Same version for DIN-L / DIN-F	}	
Suitable for fire and smoke control doors	F	
Tested to EN/DIN standards	EN 1125 🔀	•
■ Yes - No ■ Further colour opt	ions on request	





Dimensions: Guardian EPN 2000 II

Description

- Tested according to EN 1125 & EN 1634
- Only suitable for use as a closure system according to EN 1125 with a tested and approved lock
- Suitable for use on smoke control and fire doors based on relevant tests
- Screw-on design
- Can be used for DIN left / DIN right
- Finishes: Stainless steel
- Rotation angles can be adjusted later on request

*Special lengths available on request at additional cost.

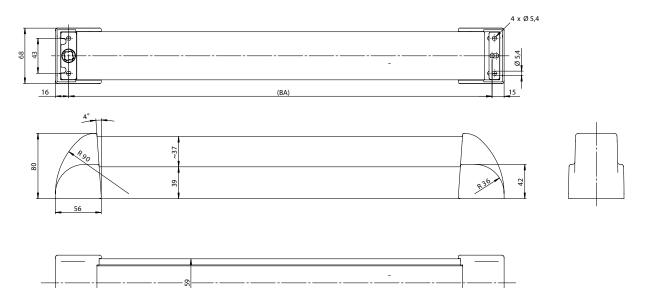




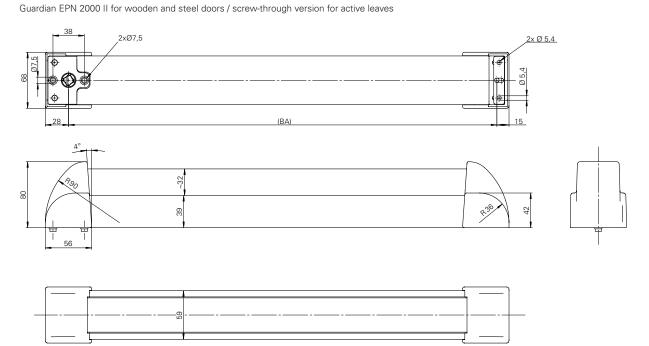
Installation situation

Guardian EPN 2000 II

Guardian EPN 2000 II for profile frame doors / screw-on version for active and passive leaves








Installation situation

Guardian EPN 2000 II

Guardian EPN 2000 II for wooden and steel doors / screw-through version for passive leaves





,









red<mark>dot</mark> design award winner 2010

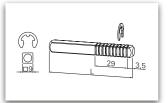
Guardian EPN 2000 II Stainless steel	Fixing axis (BA)	Rotation angle	Article number
Screw-on design	1,000 mm	30°	106706024630080
		40°	106706024640080
		45°	106706024600080
	1,250 mm	30°	106706044630080
		40°	106706044640080
		45°	106706044600080



Guardian EPN 2000 II Stainless steel	Fixing axis (BA)	Leaf	Rotation angle	Article number
	1,000 mm	Active leaf	45°	106706024600090
Coroustbrough design		Passive leaf		106707024600090
Screw-through design	1.050 mm	Active leaf 1067		106708044600090
	1,250 mm		106707044600090	

Guardian EPN 2000 II Stainless steel





Length	Article number
55 mm	119007944300030
75 mm	119007954300030
95 mm	119007964300030

*Special lengths available on request at additional cost.









F EN 1125 🔀



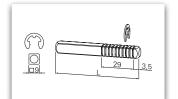
Guardian EPN 2000 II Painted aluminium	Fixing axis (BA)	Rotation angle	Article number
Screw-on design	1,000 mm	30°	106706023030080
		40°	106706023040080
		45°	106706023000080
	1,250 mm	30°	106706043030080
		40°	106706043040080
		45°	106706043000080



Guardian EPN 2000 II Painted aluminium	Fixing axis (BA)	Leaf	Rotation angle	Article number
	1,000 mm	Active leaf	45°	106706023000090
Screw-through design		Passive leaf		106707023000090
	1,250 mm	Active leaf		106706043000090
		Passive leaf		106707043000090

Guardian EPN 2000 II Painted aluminium





Length	Article number
55 mm	119007944300030
75 mm	119007954300030
95 mm	119007964300030



Product information and use of ECO fitting technology

§ 1 Product information and intended usage

- The fitting systems made by ECO are assistive systems that can be used to help with opening and closing motions and/or locking processes for doors, glass doors and window elements.
- The fixing elements supplied with these products must be used and installed according to the mounting instructions/ specifications.

§ 2 Improper use of the products

Improper use of fitting systems for doors and windows (i.e. not using the product as intended) includes the following situations in particular:

- Installation or mounting of foreign objects and/or objects not intended for this purpose into the fitting system;
- Using auxiliary tools to operate the system;
- The fittings are used as a replacement for a missing wall buffer;
- Fittings are misused as a suspension device for heavy loads;
- Fittings are used long-term in combination with panic locks instead of only in emergencies, against the recommendation of the lock and fitting industry;
- Surface of the fitting systems damaged by the use of sharp or hard objects;
- The use of fasteners made by third-party manufacturers.

Sooner or later, these errors will cause damage, and the products will no longer have the characteristics defined by the manufacturer.

§ 3 Product performance

- Product performance is only partially governed by standards. Many aspects of product performance have been developed based on years of experience and should be considered common knowledge in the construction hardware industry. Correspondingly, the contents of these standards and these empirical values should also be applied to fittings that are not expressly regulated.
- 2. Specifically, the following standards apply:
- EN 1906: General benchmarks for door fittings and accessories;
- DIN 18273: Special rules for fire and smoke control doors;
- DIN 18257: Minimum security requirements for security fittings.
- 3. The fitting system must be replaced if, despite maintenance and servicing, it can no longer be ensured that it will function properly, and/or it may pose a risk of injury.
- 4. Furthermore, the products are continuously being improved, and manufacturing is subject to quality assurance. The right to make technical changes is reserved.

§ 4 Product maintenance

- 1. The user must ensure that the fitting systems and fixing elements are installed in a proper functional manner.
- 2. Depending on the material and where they are used, the products will face a certain degree of natural wear and tear. Consequently, all moving parts must undergo maintenance at least once per year; i.e. the proper fit, stability of the screw connections etc. must be checked on a regular basis. Only water, gentle cleaning agents and other cleaning agents that do not contain corrosive ingredients should be used for cleaning the fitting systems.
- 3. Manufacturing primarily uses the materials nylon, aluminium, stainless steel and brass. Please note that each of these different materials has different maintenance and servicing requirements.

§ 5 Duty to inform and instruct

- 1. The following documents are available to provide information and instruction:
- Catalogues and brochures;
- Tender documents;
- Procurement information;Bid documents;
- Installation and operating instructions;
- DIN standards.
- 2. In order to ensure that the fitting systems function properly:
- Architects, planners and any other people involved in the process are required to request all the necessary product information from us and to comply with said information,
- Specialised retailers are required to observe the product information and notes in the price lists and catalogues and, in particular, to request all required instructions from us and to pass them on to the processors,
- The processors are required to obtain all product information and to comply with it, and, in particular, to request the operating and maintenance instructions from us and pass them on to the customers and users.

Overall, all parties involved must ensure that the fitting systems are properly assembled and installed and that each end user receives proper instructions and explanations.



General information ECO Schulte recommends

For lever handle sets without a return spring, we recommend using locks that comply with DIN 18251 - class 3 or higher

In order to minimise the clearance between the lever handle set and the lock, we recommend locks that comply with DIN 18251 with a clamping nut.

When ECO handles are properly installed and used, the paint should withstand daily use. Excessive contact with hard or sharp objects (such as key rings, rings etc.) can scratch the surface. This does not impair functionality, however. Our Compendium presents a compilation of all the products in our range. These are each subject to different supply classes. Special models are often configured to specific customer wishes and sometimes require longer lead-times and minimum order quantities. Your contact will be happy to advise you.

ECO Schulte GmbH & Co. KG

Iserlohner Landstraße 89 D-58706 Menden

Telephone +49 2373 9276 - 0 Telefax +49 2373 9276 - 40

> info@eco-schulte.de www.eco-schulte.de

Our compendium represents a compilation of all products from our range of services. These are subject to different delivery classes. Special variants included are often manufactured to customer specifications and sometimes require longer delivery times and minimum purchase quantities. Further advise can be given by your contact person.

■ SYSTEM TECHNOLOGY FOR THE DOOR



